\*Note:

PLEASE READ UNTIL THE LAST PAGE

## Eduroam

How To Guide for iOS Devices (iPhone & iPad)

This How To Guide OS version may vary with your OS version installed in your devices. All the illustrations and steps in this document is meant for installation assistant and guidance.

## **Install Eduroam**

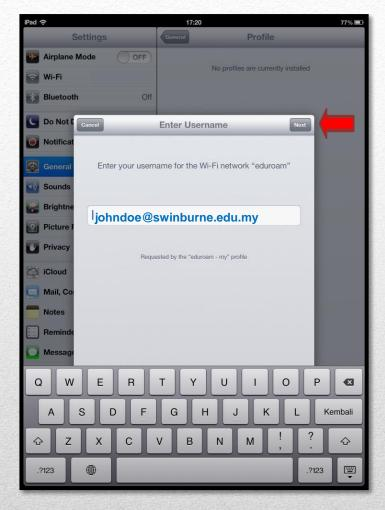




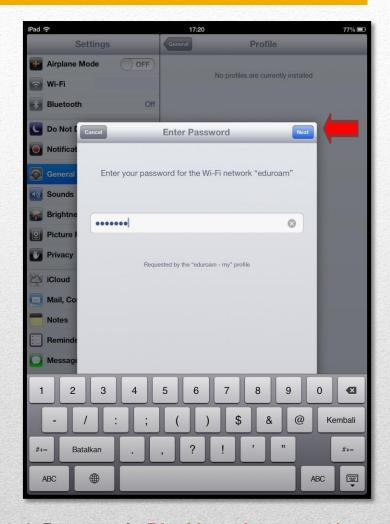
1. Go to settings

2. Connect your device to Eduroam

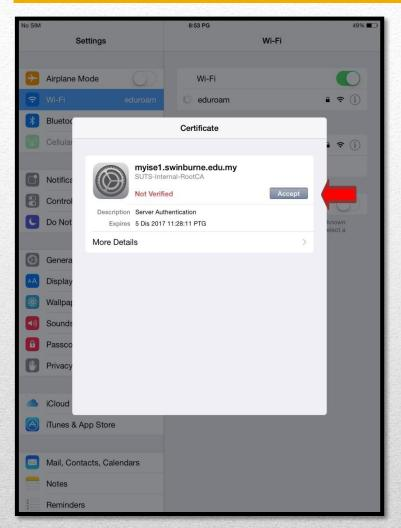
## **Install Eduroam**



3. Username: ADusername@swinburne.edu.my (Eg:johndoe@swinburne.edu.my) and tap next



4. Password : Blackboard password and tap next





5. Tap Accept

6. Make sure your device is connected to Eduroam

## **Install Eduroam**



7. Tap to **Safari** to test your connection